# WORKERS' COMPENSATION LOSS PROFILE



Workers' compensation costs remain a top concern for nearly every employer. Although most U.S. employers continue to see workers' compensation costs rise, the costs vary among peer groups and industry. Marsh Risk Consulting's (MRC) Risk Innovation and Quantification (RiskIQ) Practice has developed the Workers' Compensation Loss Profile (WCLP), a portfolio of key metrics designed to identify the unique cost drivers of your workers' compensation program, benchmark performance against your peers, and fine tune solutions to maximize your cost containment efforts and improve bottom line performance.

# SERVICE HIGHLIGHTS

The first step in developing your WCLP is conducting a baseline study of your program. Our analysis incorporates the interpretation of over 20 different key performance indicators and metrics, going beyond just a single benchmark, to allow you to understand past years' program performance. In addition, our consultants compare your organization's results against your industry peer organizations, adding another dimension to your profile. Our RisklQ experts then will discuss your profile results with you to review cost reduction opportunities and develop a continuous improvement plan.

## **METHODOLOGY**

RiskIQ's WCLP leverages both peer benchmark and point-in-time analysis to create your custom loss profile. Our team begins by using our proprietary database to benchmark your severity outcomes against industry peers. To determine your peer group, we look beyond your industry and factor in other variables such as individual NCCI job class code and jurisdiction mix. Next, RiskIQ experts conduct a point-in-time analysis, an internally-focused benchmarking exercise that identifies organization-specific loss trends. WCLP will help you follow the lifecycle of your claims, pointedly identifying cost drivers.

#### Who it's for

- Organizations that want to know where to focus workers' compensation related resources and improve claims management and bottom line performance.
- Organizations concerned about an increase in their experience mod.
- Organizations with a minimum 100 claims per year for the past five years.
- Organizations that have not completed a WCLP in the past two years.

# What you get

- A benchmarking study comparing your results to those of a customized peer group.
- An analysis interpreting over 20 different key performance indicators that illustrate workers' compensation program trends within your organization.
- Identification of potential costreduction opportunities and cost drivers.
- Recommendations for the design and implementation of a cost mitigation strategy.



### **RESULTS SUMMARY**

The RiskIQ team provides a results summary which identifies loss cost drivers and offers recommendations to improve specific aspects of your program, including large losses, claim closure rates, severe medical payment types, synergy with third-party administrators and vendors, nature of injury types, and more.

Our comprehensive analysis provides a holistic picture of your workers' compensation program and costs and includes pre- and post loss strategies that support cost mitigation and loss reduction activities. The WCLP may even lead to cost reductions beyond claims, including, for example, those related to collateral requirements, letter-of-credit requirements, and premiums—which directly impact your bottom line.

In addition to cost saving strategies, our WCLP findings can help validate current polices and procedures as well as become a useful tool in workers' compensation program renewal or marketing efforts.

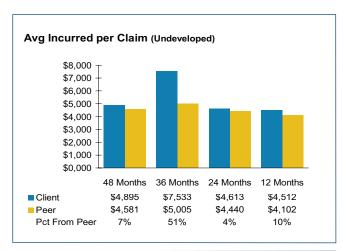
For more information about WCLP and other MRC solutions, please contact your local MRC or Marsh representative.

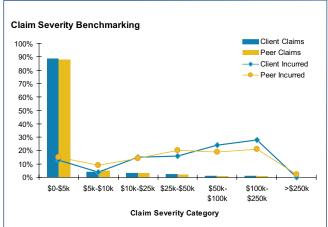
You can also reach us directly:

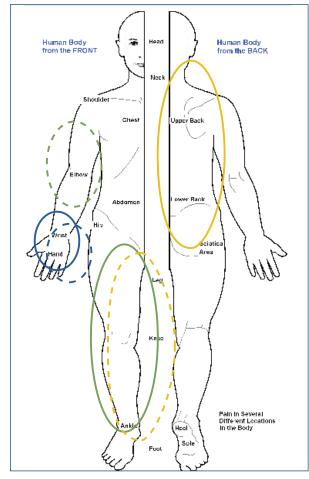
PAMELA HOBBS Practice Leader, RiskIQ Phone: + 1 860 723-5683 Mobile: + 1 860 416-9650 pamela.e.hobbs@marsh.com

Phone: 866 9AtRisk (928-7475), toll-free in the United States and Canada, or +1 212 345-9589 elsewhere

Email: at.risk@marsh.com www.marshriskconsulting.com







Marsh is one of the Marsh & McLennan Companies, together with Guy Carpenter, Mercer, and Oliver Wyman.

This document is not intended to be taken as advice regarding any individual situation and should not be relied upon as such. The information contained herein is based on sources we believe reliable, but we make no representation or warranty as to its accuracy. Marsh shall have no obligation to update this publication and shall have no liability to you or any other party arising out of this publication or any matter contained herein.

Any statements concerning actuarial, tax, accounting, or legal matters are based solely on our experience as insurance brokers and risk consultants and are not to be relied upon as actuarial, accounting, tax, or legal advice, for which you should consult your own professional advisors.

Any modeling, analytics, or projections are subject to inherent uncertainty, and the Marsh Analysis could be materially affected if any underlying assumptions, conditions, information, or factors are inaccurate or incomplete or should change.

Marsh makes no representation or warranty concerning the application of policy wordings or the financial condition or solvency of insurers or re-insurers. Marsh makes no assurances regarding the availability, cost, or terms of insurance coverage.

Copyright © 2012 Marsh Inc. All rights reserved. Compliance MA12-12095 4638