

QUICK REFERENCE CARD

MARSH MARKET INFORMATION

MANAGE YOUR INSURER COUNTERPARTY RISK

Marsh Market Information (MMI) is a one-stop tool that provides access to detailed financial information, ratings, news, and analysis to help clients evaluate the market security risks of their insurance programs — saving valuable time and concern.

narsh.com

Log in to marsh.com and click on the Marsh Market Information button.

The home page of MMI displays insurers in your portfolio, a comparative stock price chart, and access to analysis and background documents.

My Exclusive Analytics An interactive component which allows you to create customized graphs, charts, and reports.

Industry Analytics A list of reports, usually created by Marsh analysts, regarding the insurance industry and various industry seaments.

MARSH PORTAL

	MarshConnect	0	Global Policy Digest
•	Marsh Market Information	0	Marsh ClearSight
,	Marsh Country Information	0	Marsh Global Insight

MY INSURERS



CONTENTS

• Marsh Portal..... 1

- Manage My Insurers..... 2
- Insurance Company Overview......2
- Group Overview 3
- Build Customized Analytics......4
- My Profile 4
- Help..... 5

Favorite Insurers
The list of favorite
insurers are indicated by
a gold star. The selected
favorites populate the
Stock Tracker. You can
select up to 10 favorite
insurers.

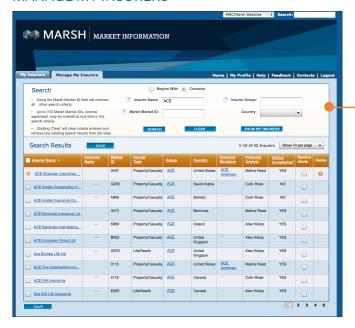
Stock Tracker
Displays stock prices as
of the prior day's close for
the publicly traded parent
companies of insurers
marked as favorites in your
portfolio.

Backgrounders Provides background information to help you better understand market security issues and terminology.



MANAGE MY INSURERS

Select the Manage My Insurers tab to add or delete insurers from your portfolio, select favorites, and request or suspend email alerts related to specific insurers.



Search for Insurers You can search for insurers to add to your portfolio by insurer name, insurer group, common name, Marsh Market ID, or country.

Tip: Marsh Market ID is the most precise method to find a specific insurer's ID, and can be provided by your Marsh client team.

INSURANCE COMPANY OVERVIEW

Each insurer's page contains a comprehensive set of information.

Financial Highlights
Displays specific balance sheet,
income statement, premium
volume data, and related ratios
for the indicated time periods.

Insurer Financial Strength Ratings Lists ratings information from A.M. Best, S&P and Moody's.

> Historical Ratings The ratings from A.M. Best and S&P are graphically shown for a five-year period.



FATCA

Download insurer W-8 and W-9 forms to help you comply with the Foreign Account Tax Compliance Act (FATCA).

Latest News

News is updated periodically throughout the day to provide you with current information related to your selected insurer's group.

Detailed Analysis

Provides analysis from Marsh's Market Information Group, ranging from executive summaries to detailed financial analysis on the insurer.

FINANCIAL STRUCTURE OVERVIEW

Financial structures reflect the funding that supports the insurance company in question. A very common type of financial structure is an intercompany pool.

Financial Highlights Consolidated financials of the intercompany pool.



Detailed Analysis Provides various types of Marsh analyses, including executive summaries of the insurance company, financial structure or group to which the company belongs.

Intercompany Pool Structure Displays the insurance companies that comprise an intercompany pool, if applicable, along with their respective degrees of participation and policyholders' surplus (PHS).

GROUP OVERVIEW



Credit Default Swaps The 5-year CDS spreads display as of the indicated dates.

Coverage Structure Industry segments by group.

On the bottom of the My Insurers page, the My Exclusive Analytics feature allows you to create custom reports based on the following criteria:

- Compare your insurers.
- Insurer ratings by premiums/limits/ claims.
- Insurer ratings by layer.

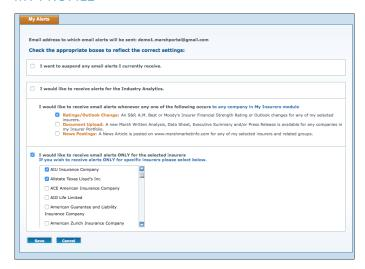
NR(41.18%)

BUILD CUSTOMIZED ANALYTICS

MY PROFILE

A.M. Best Rating

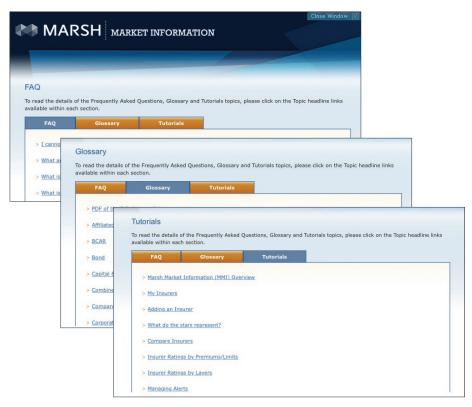
Accessible via the top navigation bar, this displays your contact information and allows you to manage your email alerts related to insurers and groups in your portfolio.





Accessible via the top navigation bar, a Help window opens up to display frequently asked questions, a glossary of terms, and video tutorials for the MMI site features.

HELP



Additional help resources are available on the Marsh Portal. For further information, please contact your local Marsh representative. For support or technical assistance, please contact marshportalsupport@marsh.com.

Questions about insurer/market issues should be directed to marshmarketinfo@marsh.com.

The information contained herein is based on sources we believe reliable and should be understood to be general risk management and insurance information only. The information is not intended to be taken as advice with respect to any individual situation and cannot be relied upon as such.

In the United Kingdom, Marsh Ltd is authorised and regulated by the Financial Conduct Authority.